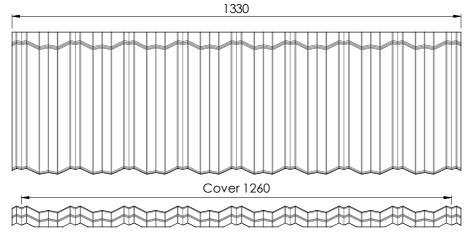


CLASSIC Tile (Figure 4)

[All Dimensions Nominal]



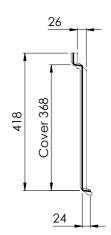


Figure 4.1 Tile Dimensions

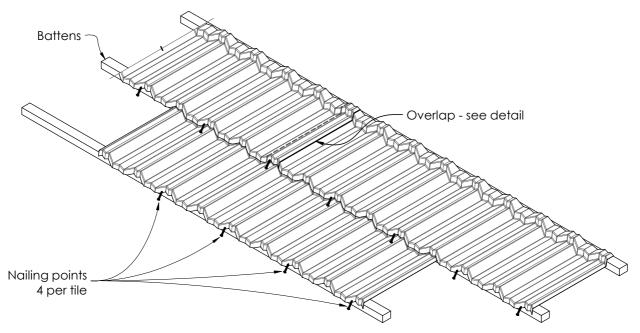
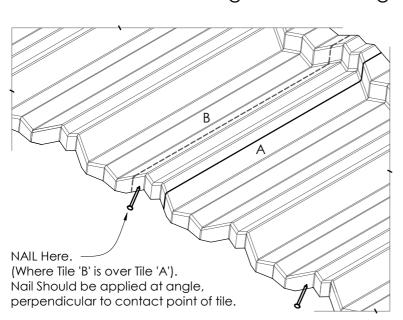


Figure 4.2 Nailing Detail



63 Lap

Figure 4.4 Lap Section

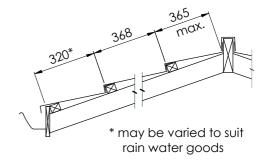


Figure 4.5 Batten Layout

Figure 4.3 Overlap Detail